LINK Design by Ramón Esteve.

Reference

5379.

Application Ceiling Lamps

Installation type

Surface

Description

Geometry as decor... The Link is a series of preconfigured geometric patterns that can be arranged across the canvas of a ceiling. These configurations have shallow profiles making them ideal for residential and hospitality settings or anywhere with low ceilings. The combinations of different rectangular shapes create surface fixtures of different sizes, with up to five combined cubist forms.

Diffuser

Methacrylate diffuser

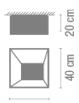




lacquer

Shiny white lacquer


Sketch



40 cm

Electrical characteristics 4 x 2G11 230V 24W Ó.

Total 96.0 W



Physical characteristics

1 Box / 0.35 x 0.49 x 0.49 m. / Vol. 0.0840 m³ / Gross weight 6.8 kg. / Net weight 6.1 kg.

Installation and assembly

Please, see the installation manual

Light distribution

General lighting

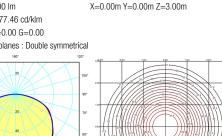
Lamp for general lighting that equally distributes the light in all directions.



Photometric data

Efficiency : 24.88% Coordinate system : CG Total flux : 7200.00 lm Maximum value : 77.46 cd/klm Light position : C=0.00 G=0.00

Symmetry on the planes : Double symmetrical



Isolux : Floor

Light position :

Certificates

8





