

PRODUCT DATA SHEET

Cosmic Leaf Floor



DESIGN BY:

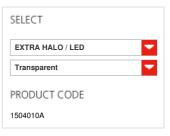
Ross Lovegrove 2009

MATERIALS:

Methacrylate, steel

DESCRIPTION:

"It appears as a digital leaf from another World, embedded with scales like a reptile or an insect which gather light and shadow on its body to seduce a mate." Available with halogen or metal halide source. Materials: chromed steel structure; body lamp-diffuser in transparent methacrylate with texture; painted metal lighting unit.



Light emission







TECHNICAL DATA SHEET

FEATURES

Product name: Cosmic Leaf Floor Article Code: 1504010A Colour: Transparent Material: Methacrylate,

steel

Series: Design **Environment:** Indoor

Private Residence Area contract:

OPTICS

Emission: Diffused

DIMENSIONS

Width: inch 15 Height: inch 75.6 Base Diameter: inch 8.7

LAMPS NOT INCLUDED

Category: HALO Number: Lbs: QR111 Watt: 100W Socket: G53 HMGS/UB Type: Luminous Flux (Im): 1013lm Colour Rendering: 100 Colour temperature (K): 3000K Duration (h): 3000h

ALTERNATIVE LAMPS

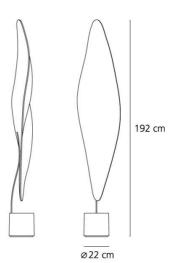
LED

Category: LED 8.5W Watt: Socket: G53 Class: Α

LUMINAIR

100W 220V-240V Voltage: Luminous Flux (Im): 977lm CCT: 3000K

DIMENSIONS





COLOUR

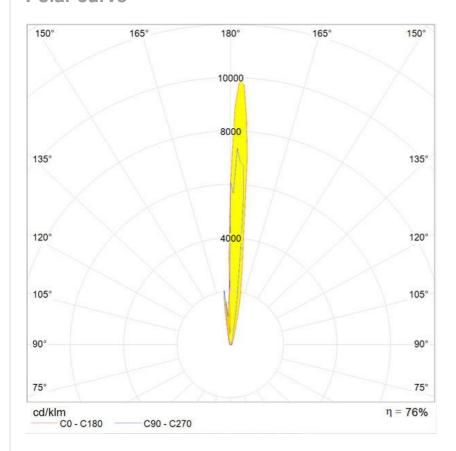


AWARDS

2010 - Good Design Award The Chicago Athenaeum Chicago (US)

DIAGRAMS

Polar curve



Cartesian diagram

